TRUSTED BATTERY SOLUTIONS





















# PG-12V28H 12V28.0 AH @20-hr. 12V 26.0 AH @10-hr.

**Rechargeable Sealed Lead Acid Battery** PG - Long Life Series

### TERMINALS: (mm)

T12: Threaded insert with 5mm stud fastener





Torque: 2.0~3.0 Nxm

## **FEATURES**

- · Absorbent Glass Mat (AGM) technology for superior performance
- Superb high-rate discharge characteristics ensures reliable performance in UPS and telecom applications
- Proven valve regulated technology that guarantees safe operation without maintenance
- Rugged impact resistant ABS case and cover
- Thick plate design and efficient gas recombination yield a service life of 10 - 12 years in standby mode

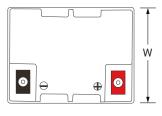
### **APPROVALS**

- Approved for transport by air. D.O.T., I.A.T.A., F.A.A. and C.A.B. certified
- U.L recognized

PERFORMANCE SPECIFICATIONS

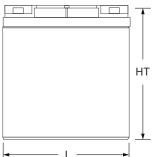
• ISO9001:2015 - Quality management systems

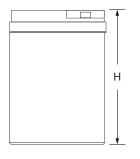
### **DIMENSIONS:** inch (mm)



6.49 (165) W: 4.92 (125) **H:** 6.88 (175) HT: 6.88 (175)

Tolerances are +/- 0.04 in. (+/- 1mm) and +/- 0.08 in. (+/- 2mm) for height dimensions. All data subject to change without notice.





**POWER-SONIC EUROPE LIMITED** 

(EMEA - EUROPE, MIDDLE EAST AND AFRICA)

3 Buckingham Square,

Essex SS11 8YQ

Hurricane Way, Wickford,

T: +44 (0)1268 560686

F: +44 (0)1268 560902 E: salesEMEA@power-sonic.com

### **CORPORATE HEADQUARTERS** (USA AND INTERNATIONAL EXCLUDING EMEA)

### **Power-Sonic Corporation**

7550 Panasonic Way, San Diego, California 92154

- T: +1 (619) 661 2020
- F: +1 (619) 661 3650
- **E**: customer-service@power-sonic.com

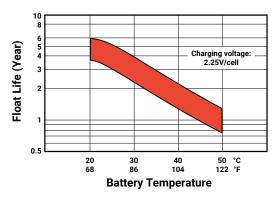
FERFURMANUE SFEUIFIGATIONS	
Nominal Voltage	12 volts (6 cells)
Nominal Capacity 20-hr. (1.04A to 10.80 volts) 10-hr. (2.60A to 10.80 volts) 5-hr. (4.76A to 10.50 volts) 1-hr. (17.60A to 9.60 volts)	28.0 AH 26.0 AH 23.8 AH 17.6 AH
Approximate Weight	20.1 lbs. (9.1 kg)
Internal Resistance (approx.)	14.0 milliohms
Max Short-Duration Discharge Current (10 Sec.)	168 amperes
Shelf Life (% of nominal capacity at 68°F (20°C)  1 Month  3 Month  6 Month	97% 91% 83%
Operating Temperature Range Charge Discharge	5°F (-15°C) to 122°F (50°C) -4°F (-20°C) to 140°F (60°C)
Case	ABS Plastic
Power Sonic Chargers	PSC-124000A-C PSC-124000-PC



## PG-12V28H 12V28.0 AH @20-hr. 12V 26.0 AH @10-hr.

**Rechargeable Sealed Lead Acid Battery PS - General Purpose Series** 

### CYCLE LIFE IN RELATION TO DEPTH OF DISCHARGE



### **CHARGING**

Cycle Applications: Apply constant voltage charge at 2.35v/c - 2.45v/c (14.1 - 14.7v for 12v Monobloc) at 20°C. Initial charging current should be set at less than 0.25C Amps. Switch to float charge to avoid overcharging.

"Float" or "Stand-By" Service: Apply constant voltage charge of 2.25v/c - 2.30v/c (13.5 to 13.8 volts for 12v Monobloc at 20°C. When held at this voltage, the battery will seek its own current level and maintain itself in a fully charged condition.

Temperature Compensation: Charging Voltage for both Cyclic and Standby applications should be regulated in relation to ambient temperature. As temperature rises charging voltage should be reduced to prevent overcharge and increased as temperature falls to avoid undercharge.

For further charging information including temperature compensation factors, see Power Sonic Technical Manual/ Power Sonic Charger specifications.

### **APPLICATIONS**

A whole range of CYCLIC applications including but not limited to:

- Fire and Security
- **Telecommunications**

- Utility
- Solar
- Wind Emergency

Lighting

**UPS** 

### **CORPORATE HEADQUARTERS** (USA AND INTERNATIONAL EXCLUDING EMEA)

**Power-Sonic Corporation** 7550 Panasonic Way, San Diego, California 92154

- T: +1 (619) 661 2020
- F: +1 (619) 661 3650
- E: customer-service@power-sonic.com

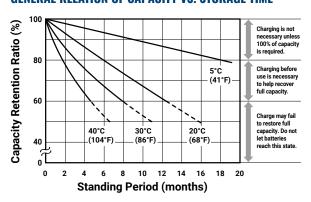
### **POWER-SONIC EUROPE LIMITED**

(EMEA - EUROPE, MIDDLE EAST AND AFRICA)

3 Buckingham Square, Hurricane Way, Wickford, Essex SS11 8YQ

- T: +44 (0)1268 560686
- F: +44 (0)1268 560902
- E: salesEMEA@power-sonic.com

### GENERAL RELATION OF CAPACITY VS. STORAGE TIME



### **CHARGERS**

Power Sonic offers a wide range of chargers suitable for batteries with a variety of capacities.

Please refer to our website for more information on our switch mode and transformer type chargers.

Please contact our technical department for advice if you have difficulty in locating a suitable charger.

### **FURTHER INFORMATION**

Please refer to our website www.power-sonic.com for a complete range of useful downloads, such as product catalogs, material safety data sheets (MSDS), ISO certification, etc.

